Technical sheet:

MRT 2570

VISION +

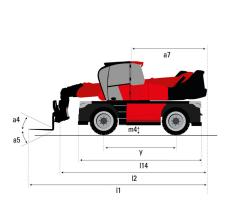


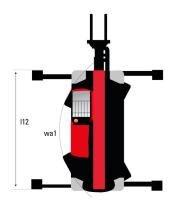


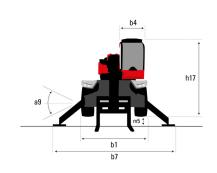
		· · · · · · · · · · · · · · · · · · ·	
Capacities		Metric	
Max. capacity		7000 kg	
Max. lifting height		24.80 m	
Max. outreach		20.50 m	
Weight and dimensions			
Overall width	b1	2.50 m	
Overall height	h17	3.10 m	
Overall cab width	b4	0.96 m	
Ground clearance	m4	0.36 m	
Wheelbase		3.25 mm	
rilt-up angle	y a4		
· ·		12 °	
Filt-down angle	a5	112 °	
Furret rotation		360 °	
Overall weight		21300 kg	
Forks length / width / section	I / e / s	1200 mm x 125 mm x 60 mm	
Wheels			
Standard tyres		445/65 R22,5	
Drive wheels (front / rear)		2 / 2	
Steering mode		2 wheel steer, 4 wheel steer, Crab mode	
Stabilisers Stabilisers			
Stabs Type		Telescopic Duplex	
Controls with stabs		Stabs Commands Individual or Simultaneous	
Engine			
Engine brand		Yanmar	
Engine norm		Stage V / Tier 4	
Engine model		4TN107FTT-6SMU1	
I.C. Engine power rating / Power (kW)		173 Hp / 127 kW	
Max. torque / Engine rotation (min)		805 Nm @ 1500 rpm	
Number of cylinders - Capacity of cylinders		4 - 4567 cm³	
Engine cooling system		Water cooled	
Number of batteries / Battery / Batteries capacity		2 x 12 V / 120 Ah	
Battery starting current		(EN)850 A	
Fransmission		(EN)030 A	
Transmission type		Hydrostatic with Speedshift	
•		Speedshift 2 / 2	
Gearbox / Number of gears (forward) / Number of gears (reverse)		·	
Max. travel speed		40 km/h	
Parking brake		Automatic negative parking brake	
Service brake		Oil-immersed multi-discs braking on front & rear axl	
Hydraulics			
Hydraulic pump type		Load sensing pump	
Hydraulic flow		185 l/min	
Hydraulic Pressure		350 Bar	
Tank capacities			
Engine oil		13 I	
Hydraulic oil		300 I	
Fuel tank		320 I	
Diesel Exhaust fluid (AdBlue® type)		24	
Miscellaneous			
Steering wheels (front / rear)		2/2	
Controls		2 Joysticks	
Safety cab homologation		ROPS - FOPS cab (level 2)	
Attachment recognition system (E-Reco)		Standard	

8.87 m 7.67 m 5.92 m 3.25 mm 0.36 m 3.45 m 12° 112° 5.62 m 4.37 m 2.50 m 6.06 m 0.96 m 3.10 m +/-7° 0.45 m

MRT 2570 - Dimensional drawing



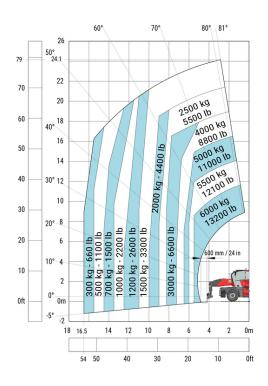




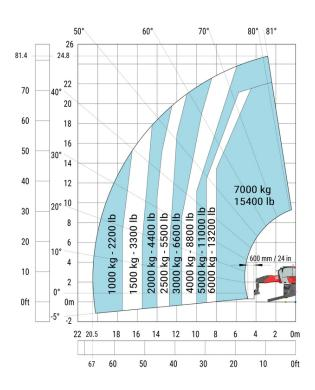
Other data		
Overall length (with forks)	l1	
Length to face of forks	12	
Length of frame	l14	
Wheelbase	у	
Ground clearance	m4	
Counterweight offset (turret at 90°)	a7	
Tilt-up angle	a4	
Tilt-down angle	a5	
Overall length at stabilisers	l12	
External turning radius (over tyres)	Wa1	
Overall width	b1	
Overall width with stabilisers extended	b7	
Overall cab width	b4	
Overall height	h17	
Frame levelling corrector	a9	
Ground clearance under front tires on stabilizers	m5	

MRT 2570 - Load chart

Machine on tyres with forks Metric

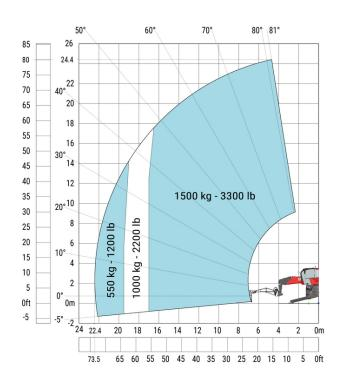


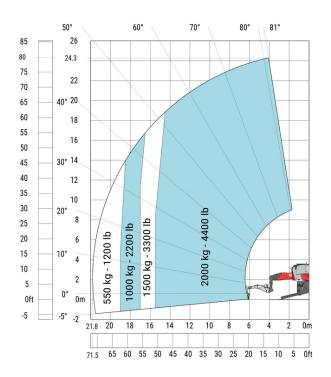
Machine on lowered stabilisers with forks Metric



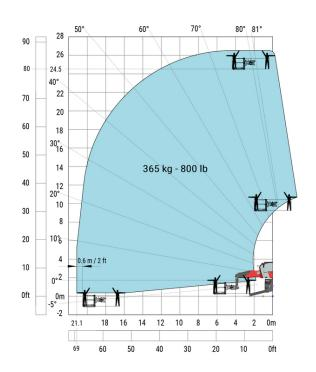
Machine on lowered stabilisers with 1500 kg jib Metric

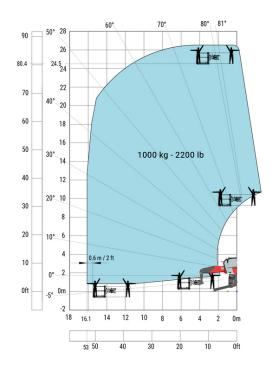
Machine on lowered stabilisers with 2000 kg jib (Metric)



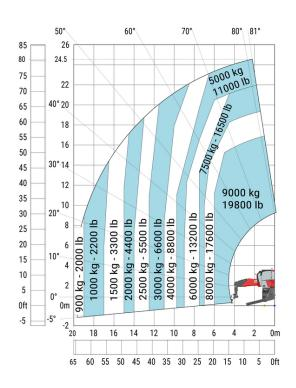


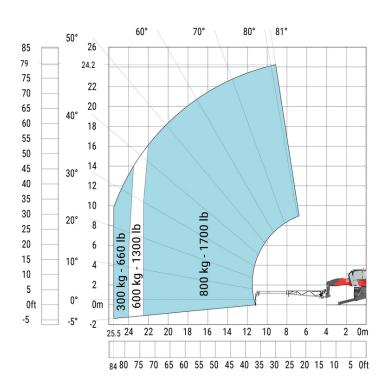
Machine on lowered stabilisers with 365 kg platform Metric Machine on lowered stabilisers with 1000 kg platform Metric





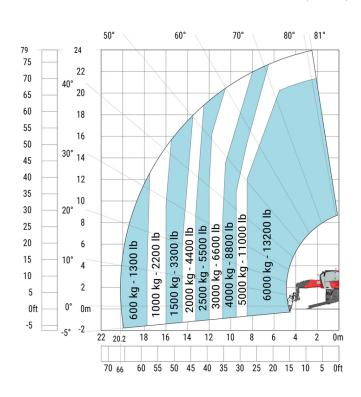
Machine on lowered stabilisers with hook 9000 kg (Metric) Machine on lowered stabilisers with extensible jib with winch (Metric)

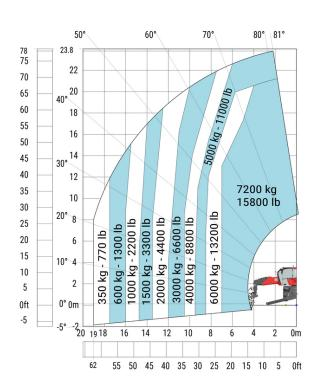




Machine on lowered stabilisers with winch 6000 kg (Metric)

Machine on lowered stabilizers with winch 7200 kg (metric)









Siège Social 430 rue de l'Aubinière - 44150 Ancenis Cedex - France Tel: +33(0)2 40 09 10 11 - Fax: +33 (0)2 40 09 10 97 www.manitou.com



This brochure describes versions and configuration options for Manitou products which may be fitted with different equipment. The equipment described in this brochure may be standard, optional or not available depending on version. Manitou reserves the right to change the specifications shown and described at any time and without prior warning. The manufacturer is not liable for the specifications given. For more information, contact your Manitou dealer. Non-contractual document. Product descriptions may differ from actual products. List of specifications is not comprehensive. The logos and visual identity of the company are the property of Manitou and may not be used without authorisation. All rights reserved. The photos and diagrams contained in thisbrochure are provided for information only.

MANITOU BF SA - Limited company with board of directors - Share capital: 39,668,399 euros - 857 802 508 RCS Nantes